


SURFACE MOUNT ULTRA FAST RECOVERY SILICON RECTIFIER 1 AMP, 200 THRU 800 VOLTS



#### FEATURES:

• Flat lead design and clip assembly allow for a larger die size and improved thermal efficiency



www.centralsemi.com

## **DESCRIPTION:**

The CENTRAL SEMICONDUCTOR CMMR1U Series are high quality 1.0 Amp Surface Mount Silicon Rectifiers, well constructed, highly reliable components designed for use in all types of commercial, industrial, entertainment, computer, and automotive applications. The SOD-123F case occupies 58% less board space than the SMA, with a 67% lower profile.

# MARKING CODE: SEE MARKING CODE TABLE ON FOLLOWING PAGE

- Superior lot to lot consistency
- High reliability

· Low cost

**MAXIMUM RATINGS:** (T<sub>A</sub>=25°C unless otherwise noted)

	SYMBOL	CMMR1U -02	CMMR1U -04	CMMR1U -06	CMMR1U -08	UNITS
Peak Repetitive Reverse Voltage	V <sub>RRM</sub>	200	400	600	800	V
DC Blocking Voltage	VR	200	400	600	800	V
RMS Reverse Voltage	V <sub>R(RMS)</sub>	140	280	420	560	V
Average Forward Current (TL=90°C)	ΙO		1	.0		А
Peak Forward Surge Current (8.3ms)	IFSM		3	0		А
Operating and Storage Junction Temperature	TJ, T <sub>stg</sub>		-65 to	+150		°C
Thermal resistance (Note 1)	$\Theta_{JA}$		18	30		°C/W
Thermal resistance (Note 2)	$\Theta_{JA}$		6	5		°C/W

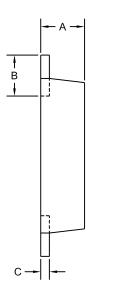
ELECTRICAL CHARACTERISTICS: (T <sub>A</sub> =25°C unless otherwise noted)								
SYI	IBOL TEST CONDITIONS	TYP	MAX	UNITS				
$I_R$	V <sub>R</sub> =Rated V <sub>RRM</sub>		1.0	μA				
$I_R$	V <sub>R</sub> =Rated V <sub>RRM</sub> , T <sub>A</sub> =125°C		50	μΑ				
$V_{F}$	I <sub>F</sub> =1.0A (CMMR1U-02)		1.0	V				
$V_{F}$	I <sub>F</sub> =1.0A (CMMR1U-04)		1.4	V				
$V_{F}$	I <sub>F</sub> =1.0A (CMMR1U-06, -08)		1.7	V				
СЈ	V <sub>R</sub> =4.0V, f=1.0MHz	9.0		pF				
t <sub>rr</sub>	I <sub>F</sub> =0.5A, I <sub>R</sub> =1.0A, I <sub>rr</sub> =0.25A (CMMR1U-02,	-04)	50	ns				
t <sub>rr</sub>	I <sub>F</sub> =0.5A, I <sub>R</sub> =1.0A, I <sub>rr</sub> =0.25A (CMMR1U-06, -08)		100	ns				
Notes	: (1) FR-4 Epoxy PCB with copper mounting pad area of 2.2mm <sup>2</sup>							

(2) FR-4 Epoxy PCB with copper mounting pad area of 2.2mm<sup>2</sup> (2) FR-4 Epoxy PCB with copper mounting pad area of 36mm<sup>2</sup>

R3 (20-December 2010)



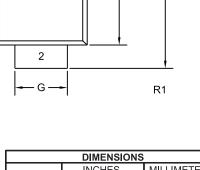
SURFACE MOUNT ULTRA FAST RECOVERY SILICON RECTIFIER 1 AMP, 200 THRU 800 VOLTS



## SOD-123F CASE - MECHANICAL OUTLINE

D —

1



Е

F

DEVICE	MARKING CODE
CMMR1U-02	CU02F
CMMR1U-04	CU04F
CMMR1U-06	CU06F
CMMR1U-08	CU08F

DIMENSIONS						
	INCHES		MILLIMETERS			
SYMBOL	MIN	MAX	MIN	MAX		
А	0.035	0.043	0.88	1.08		
В	0.020	0.031	0.50	0.80		
С	0.004	0.008	0.10	0.20		
D	0.065	0.077	1.65	1.95		
E	0.104	0.116	2.65	2.95		
F	0.140	0.156	3.55	3.95		
G	0.030	0.041	0.75	1.05		
SOD-123F (REV:R1)						

R3 (20-December 2010

www.centralsemi.com

LEAD CODE: 1) Cathode 2) Anode

## **OUTSTANDING SUPPORT AND SUPERIOR SERVICES**



## **PRODUCT SUPPORT**

Central's operations team provides the highest level of support to insure product is delivered on-time.

- Supply management (Customer portals)
- Inventory bonding
- Consolidated shipping options

- Custom bar coding for shipments
- Custom product packing

## DESIGNER SUPPORT/SERVICES

Central's applications engineering team is ready to discuss your design challenges. Just ask.

- Free quick ship samples (2<sup>nd</sup> day air)
- Online technical data and parametric search
- SPICE models
- Custom electrical curves
- Environmental regulation compliance
- Customer specific screening
- Up-screening capabilities

- Special wafer diffusions
- PbSn plating options
- Package details
- Application notes
- Application and design sample kits
- Custom product and package development

## CONTACT US

## **Corporate Headquarters & Customer Support Team**

Central Semiconductor Corp. 145 Adams Avenue Hauppauge, NY 11788 USA Main Tel: (631) 435-1110 Main Fax: (631) 435-1824 Support Team Fax: (631) 435-3388 www.centralsemi.com

Worldwide Field Representatives: www.centralsemi.com/wwreps

Worldwide Distributors: www.centralsemi.com/wwdistributors

For the latest version of Central Semiconductor's **LIMITATIONS AND DAMAGES DISCLAIMER**, which is part of Central's Standard Terms and Conditions of sale, visit: <u>www.centralsemi.com/terms</u>

www.centralsemi.com

